

COURSE TITLE	ARC 5942 01 and 02 - Project Management		
BLACKBOARD SITE	Fall 2012 – http://my.ltu.edu CRN: 1743 and 1745		
INSTRUCTOR	Ron Herzog, AIA, LEED AP, EDAC, CSI & NCARB		
	Associate, Harley Ellis Devereaux		
	Office: 248-262-1519		
	Office Fax: 248-262-1515		
	Cell: 248-396-6908		
	rwherzog@hedev.com (accessed often)		
	rwherzog@aol.com (accessed on weekends)		
	rherzog@ltu.edu (never accessed)		
	Office hours by appointment		
SCHEDULE	August 29, 2012 to December 21, 2012 (College of Architecture schedule)		
	See http://www.ltu.edu/registrars_office/calendar_final_exam.index.asp for		
	the last date to withdraw and other important registration related information.		
LEVEL/ HOURS	Graduate Degree / 2 credit hours		
PREREQUISITE	Admission / prerequisite requirements		
REQUIRED TEXT	Author: William G Ramroth, Jr., AIA		
	Title: Project Management for Design Professionals		
(See Blackboard for	Edition: 2006		
additional resources)	Publisher: Kaplan AEC Education		
	ISBN-13: 978-1-4195-2812-5		
	ISBN-10: 1-4195-2812-2		
	Possibly available for online purchase through LTU Bookstore at:		
	http://lawrence-tech1.bkstore.com/bkstore/TextbookSelection.do?st=489		
ADDITIONAL RESOURCES	LTU Online student resources: http://www.ltu.edu/ltuonline/		
TECHNICAL SUPPORT	Technical support for using Blackboard is provided by the Helpdesk. Visit www.ltu.edu/ehelp or 248.204.2330 or helpdesk@ltu.edu. Send the help		

Course Description:

The knowledge and skills required to navigate an architectural project from conception to completion are the focus of this course. Topics include project delivery methods, the design and delivery process, project team organization /roles and management, discipline coordination, client and contractor communication, project financial management, time management, conflict resolution, project manual development, construction administration and cost estimating.

desk a form detailing any issues by clicking here: http://tinyurl.com/3yqrvne .





Text Needed:

Ramroth, Jr., William G. (2006) *Project Management for Design Professionals*. Chicago: AEC Education. ISBN-13: 978-1-4195-2812-5, ISBN-10: 1-4195-2812-5.

This is currently available from Amazon.com: http://www.amazon.com, I am not sure if the LTU Bookstore will have the book this semester

Instructor:

Your instructor for this course is Ron Herzog, AIA, LEED AP, EDAC, PMI. Contact information for inquiries can be found via the "Instructor Info" button on your ARC 5942 Project Management for Architecture home page.

Course Timeline:

This Fall Semester course will begin *August 29, 2012* and run through *December 21, 2012*. Module 0 orientation will be available starting August 29, 2012. Please note: Modules 0 and 1 are to be completed in the first week of class.

There will be activities and exercises to accomplish each week. This is not a self-paced course, so students need to commit time each week. Assignments are given via a weekly "Module". Each Module will be available, in sequence, at 12:01 AM (EST) Monday, and must be completed by 11:59 PM (EST) on Sunday within the same week.

Time Management:

It is essential that you manage your time as needed to participate regularly through the week in this course, both to get your work done and to participate in Discussion Boards. Leaving work to the final day or two will short change you and other students, most significantly you.

Be sure to check for Announcements on Mondays, and start getting into the material as quickly as possible. I often send a welcome announcement on Sunday for the following week, so please check for that announcement on that day.

Expect that for this two-credit course, <u>at least</u> six hours per week is a typical time commitment required. That may or may not allow for needed work on the class term paper and all regular class work, depending on the student, so watch your time and make allowances accordingly.





Assignments:

The assignments inside each Module are ordered numerically, and are intended to be completed in sequence. Any Discussion Boards inside an assignment will call upon you to start in on the discussion, and grading is based in part on continued participation. See "Discussion Board Participation" below for grading criteria.

Instructions for each element in a week's assignment are specified. You may be called upon to download and upload information, move about within the course, indicate that you have completed a task, etc. as directed.

Readings each week will normally include one or more "lectures", a chapter from the textbook, articles from a professional journal titled "PM Tactics", and/or PowerPoint presentations. Additional materials for reference in PDF format may be included, along with some specific exercises. Periodically, I will also provide additional reference information via Blackboard E-mail. These items are supplemental information that I use for my work in my office.

If you have any questions about how to accomplish anything, be sure to ask! The Course Questions Board is the best place to start. It can be accessed via the "Discussion Board" tab on your class home page.

http://www.ltu.edu/ltuonline/currentonline.asp

for comprehensive information about Lawrence Tech's academic services, library services, student services, and academic integrity standards.

Course-specific information is provided in the "Course Information" area.

COURSE SCHEDULE:

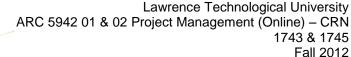
This fully online course begins with a partial week online course orientation period to familiarize yourself with the online learning environment and to meet online or via the phone with your instructor. Each subsequent week starts on a Monday and ends on a Sunday.

Dates	Modules	Topics / Readings	Assignments Due
Prior to	Module 0	Overview of textbook	Course orientation
Semester		Online Learning Orientation	Instructor conversation
Start and Aug		Course Orientation and group	Individual pre-assessment
29 – Sep 2		formation	Teacher and Student
			Introductions





Dates	Modules	Topics / Readings	Assignments Due
Week of Sep 3 – Sep 9	Module 1	Chapter 1 What is a Project What is a Project Manager Lectures A & B Professional Journal Articles	Bb Discussion Board Forums Describe Personal Project
Week of Sep 10 – Sep 16	Module 2	Chapter 3 Project Management Goals Lectures A & B Professional Journal Articles	Bb Discussion Board Forums Quiz # 1
Week of Sep 17 – Sep 23	Module 3	Chapter 2 Project Initiation Lectures A , B & C Professional Journal Articles	Bb Discussion Board Forums Start to write a Proposal
Week of Sep 24 – Sep 30	Module 4	Chapter 5 Project Planning Lectures A & B Professional Journal Articles	Bb Discussion Board Forums Quiz # 2
Week of Oct 1 – Oct 7	Module 5	Chapter 12 Project Execution Lectures A & B Professional Journal Articles	Bb Discussion Board Forums Proposal Due
Week of Oct 8 – Oct 14	Module 6	Chapter 10 Project monitoring & Control Lectures A , B & C Professional Journal Articles	Bb Discussion Board Forums Quiz # 3
Week of Oct 15 – Oct 21	Module 7	Chapter Project Closeout Lecture A Professional Journal Articles	Bb Discussion Board Forums
Week of Oct 22 – Oct 28	Module 8	Chapter 13 & Ch 6 for extra credit Lecture A	Bb Discussion Board Forums Extra Credit Quiz Term Paper Outline Due
Week of Oct 29 – Nov 4	Module 9	Midterm	Bb Discussion Board Forums Midterm Exam
Week of Nov 5 – Nov 11	Module 10	Chapter 8 Project Budget Development Lecture A Professional Journal Articles	Bb Discussion Board Forums Excel spreadsheets Budget report Due Quiz # 4
Week of Nov 12 – Nov 18	Module 11	Chapter 9 Project Schedule Development Lecture A Professional Journal Articles	Bb Discussion Board Forums
Week of Nov 19 – Nov 25	Module 12	Chapter 7 Project Construction Cost Lectures A,B & C Professional Journal Articles	Bb Discussion Board Forums Quiz # 5



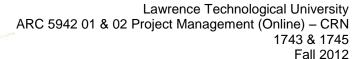




Dates	Modules	Topics / Readings	Assignments Due
Week of Nov26 – Dec 2	Module 13	Chapter 11 The AIA Standard Contract Lectures A & B Professional Journal Articles	Bb Discussion Board Forums Term Paper Due
Week of Dec 3 – Dec 9	Module 14	Construction Administration Lectures A , B & C Professional Journal Articles	Bb Discussion Board Forums
Week of Dec 10 – Dec 16	Module 15	Chapter 4 Rules of the game in Project Management Lecture A Professional Journal Articles	Bb Discussion Board Forums Quiz # 6
Week of Dec 17 – Dec 21	Final Exams	Course Summary End of Course	Final Exam

Weekly Course Outline:

- Module 0: Course Orientation; overview of course structure; teacher and student introductions; teaching methods; textbook and reading material introduction; assignments and evaluation; grading criteria
- Module 1: What is a project? What is a project manager? Various (potential) roles of PM's; PM responsibility and authority; Five components of project management, Student Introduction due and Describe a personal project due.
- Module 2: Project management goals; project goals; tactics for success and failure; office types and their relation to project management; the structure and components of offices; five standard project phases and the basics of fees/hours, Quiz # 1
- Module 3: Project initiation; how projects come to offices; opportunities and proposals; stakeholders; project sponsor; referent vs. expert authority; moving toward a Statement of Work; project understanding vs. scope, Proposal due.
- **Module 4**: Project planning; components of a statement of work; kickoff meeting; budget development; schedule development; the role of change in a project; basics of risk management; criteria for effective project goals, Quiz # 2.
- Module 5: Project execution; planning for quality; review and approvals; coordination between disciplines; owner and contractor communications; team meetings (and how to conduct effective meetings)







- **Module 6**: Project monitoring and control; monitoring hours and costs; team communication; conflict management; change in projects, Quiz # 3.
- Module 7: Project closeout; team reassignment; team evaluation; closeout documentation; record drawings; marketing materials development; client satisfaction surveys
- **Module 8**: Spring break readings and extra credit exercise, Extra credit Quiz and Term Paper Outline due.
- **Module 9**: Mid-Term exam
- Module 10: Project budget development; top down vs. bottom up budgeting; reimbursables and consultants; relation to invoicing; comparison tools, Quiz # 4, Budget Report Due.
- **Module 11**: Project schedule development; WBS to network diagram to Gantt Chart; personal time management
- Module 12: Project construction cost; role in projects, estimating methods; the role of contingencies; cost control methods, Quiz # 5,
- **Module 13**: The AIA standard contract between architect and owner; project manual development, general requirements and key issues, Term Paper due.
- **Module 14**: Construction administration the PM's role in CA, management challenges in CA, and use of AIA forms
- **Module 15**: Rules of the game in project management; how to be an effective project manager; leadership in project management, Quiz # 6.
- **Module 16**: Final Exam

Grading:

Graded points are assigned to elements of the course where indicated inside the course materials. Total accumulated points for the semester will be converted to overall percentages, and final grades will be determined based on the following scale:

Class Percentage	Letter Grade
96 and above	A
90 – 95	A-
87 – 89	B+





Class Percentage	Letter Grade
83 – 86	В
80 - 82	B-
77 – 79	C+
73 – 76	С
70 – 72	C-
69 and below	E

Note: Grades lower than a "B" fall below the LTU graduate standard

Points are awarded for activities in the course including:

Participation (discussion board contributions, and feedback to other students, etc.)

- Learning Activities, like guizzes, reports, exercises
- Mid Term and Final
- Term Paper

See the Grade Point Distribution chart in Module 0 for the point values for the discussions, assignments, quizzes, and tests.

Discussion Board Participation:

Most weeks, there will be one or more discussion boards for you to participate in. When boards are listed amongst the assignments, each student is expected to post in the designated board at least 3 out of 7 days each week. This standard is a minimum. Simply logging on does not contribute to the class nor count as "participation". Few words or phrases do not count as participation in a discussion. Repeating what others say will not improve your grade and also does not count as participation.

Participation includes questions or comments about the weekly material, responses to posts made by your professor, or posts that you make as part of a learning activity. Participation does not include e-mails, or posts to the Virtual Office area.

Discussion Board Teams: Depending on how many students are taking the course, to facilitate dialogue in the discussion boards, the class will be broken down into teams which, depending on class size, will have up to eight members each. A designated team leader will help guide the discussion each week, as practice in the skills of project management. Each week, the leader role will rotate through the team so that all may participate. Due to late adds and drops, this chart may be adjusted and republished throughout the first two weeks.





Make sure to log on often to stay in touch with the discussions and to avoid becoming overwhelmed by the number of posts. Weekly participation points are awarded based on the quantity and quality of your posts. The quality of your postings will be evaluated by the following rubric:

a maximum of 15 Participation Points (3 quality posts minimum)

- The participant consistently posted insightful comments and questions that prompted on-topic discussion.
- The participant consistently helped clarify or synthesize other class members' ideas.
- The participant stated his or her disagreement or objections clearly, yet politely.
- The participant posted 3 out of 7 days in the appropriate board.

A maximum of 10 Participation Points (2 quality posts minimum)

- The participant was notably lacking in one of the items listed above.
- The participant usually, but not always, expressed herself or himself clearly.
- The participant posted 2 out of 7 days in the appropriate board.

A maximum of 5 Participation Points (1 quality post minimum)

- The participant was consistently lacking in two or more of the items listed above.
- The participant had to be prompted or coaxed to participate.
- The participant posted 1 out of 7 days in the appropriate board.

0 Participation Points

- The participant was rude or abusive to other course participants.
- The participant consistently failed or refused to participate at all, even when specifically prompted or questioned.
- The participant 0 out of 7 days in the appropriate board.

Attendance & Participation:

Even though this is an online experience, and there is no "classroom" as such, regular attendance and participation is essential for learning. Each student is expected to attend the course each week. Attendance is measured by each student's presence in the discussion board, as well as the submission of assessments or other assigned homework. Attendance is not the same as participation. Simply logging on (and, say, just reading others' posts) does not contribute to the class, nor to your grade.

Class Policies and Expectations





To facilitate making this as valuable a learning experience as possible, here are some general guidelines and expectations regarding this course:

- Each student has a LTU e-mail account. If you wish to use a different e-mail address for this course, please change your e-mail address in Blackboard under "Student Tools" and send an e-mail to me so I can store your address in my e-mail directory.
- Readings, discussion board participation, and written assignments must be completed according to the class schedule. If business travel will take you away from regular participation, please clear these dates with me in advance.
- It is essential that all students actively contribute to the course objectives through their experiences and working knowledge.
- All assignments must be submitted on schedule, via Blackboard, and using Microsoft Office-compatible software. If you need to submit an assignment via e-mail, contact the instructor in advance. Late work will be reduced in value.
- Assignments must be completed to an adequate standard to obtain a passing grade. Please ask questions if you are unclear about the requirements for each assignment.
- At midterm and at the end of the course, you will be invited to participate in a
 University evaluation of this course. Your feedback is important to the
 University, to LTU Online, and to me as an instructor, and I encourage you to
 participate in the evaluation process.

Here are a few things you can expect from me as your instructor:

- I will be available to you via e-mail and phone, and will reply to your messages as promptly as practicable.
- Relative to day-to-day course work, I will be checking in on the course at regular intervals, which includes my comments inside Discussion Boards. Please do not expect "live" responses to your Discussion posts, or immediate responses to your questions, but know that I will address both as quickly as possible
- I will be available to you for face-to-face appointments if requested, on a mutually agreed-upon schedule.
- I will maintain the Blackboard web site with current materials, and will resolve any content-related problems as they are reported to me.
- I will send out a weekly Blackboard e-mail announcement to all class members to notify you of availability of each new class module, and will remind you of assignment due dates.
- I will return all assignments to you as promptly as possible, and will include individualized comments and suggestions with each assignment.
- I will hold any personal written or verbal communications in confidence. No posting of any contents of your assignments will happen without advance permission from you.
- I will treat all members of the class fairly, and will do my best to accommodate individual learning styles and special needs.





• I do supplement the information contained within the modules with additional information I have collected and use over the years. This information is in addition to the course material for your edification and use. As such, it will not be directly included in the quizzes or tests.

If any of these points need clarification, or when special circumstances arise that require my assistance, please contact me so that we can discuss the matter personally.

Addenda:

Please see the LTU Online "Current Students" web site:

STUDENT EVALUATION:

The course has many assignments. points are awarded based on the total number of points achieved. Points are deducted for late assignments. Earned points will accumulate over the semester and will be converted to a letter grade based on the percentage category you end up in. Refer to the chart for the gradation.

Blackboard Learning Environment – Blackboard at my.ltu.edu contains the syllabus, all assignments, reading materials, streaming videos, narrated PowerPoint mini-lectures, podcasts, written lecture notes, chapter quizzes, links to Web resources, and discussion forums. You will submit all assignments via Blackboard, and are expected to participate regularly in discussion topics. Please take time to familiarize yourself with the organization of the Blackboard site. You will want to check the site frequently for announcements reminding you of new resources and upcoming assignments.

Student/Instructor Conversations – Students keep in touch with the instructor via e-mail messages, telephone conference calls, and IM conversations.

Self-Assessments – Pre- and post- self-assessment tools will help students measure their entering skills and progress during the course.

Required Reading – Textbook chapters should be read according to the schedule outlined in the syllabus. Chapters will be discussed online.

Assignments – Each module identifies and outlines the assignments, including due dates...

CLASS POLICIES AND EXPECTATIONS

I plan to offer you a valuable learning experience, and expect us to work together to achieve this goal. Here are some general expectations regarding this course:

Be prepared to log into Blackboard at least once each day. Please focus your online correspondence within the appropriate Blackboard discussion forums so that your colleagues can learn from you.

PRACTICAL GUIDELINES FOR CLASS LOAD EXPECTATIONS

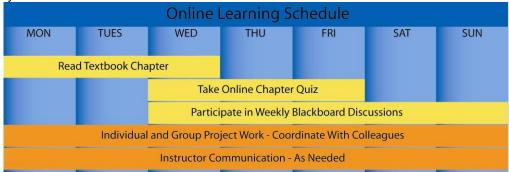
A two-credit course generally requires <u>at least</u> six hours per week of time commitment. This course may require more than that depending on your capabilities. Do not be surprised by the amount of reading and class quizzes and assignments. This course demands constant participation. If you fall behind, it could be difficult to catch up. Here are some practical guidelines to help schedule your time commitments for this online course:





- A 16-week semester (the Summer semester is compressed into 10 weeks) would require at least 92 hours of time commitment to successfully complete all readings, activities, assignments, and texts as described in this syllabus.
- You should reserve at least 6 hours per week to read the required textbook chapters and resources, participate in online discussions, review presentation materials, and work through online guizzes. This effort will total at least 84 hours over the course of the semester.
- You should organize your remaining time to roughly correspond with the point value of each major assignment.

These guidelines may not reflect the actual amount of outside time that you – as a unique individual with your own learning style – will need to complete the course requirements. The number of hours each week will vary based on assignment due dates, so please plan ahead to insure that you schedule your academic, work, and personal time effectively. The following graphic can be used to guide you in planning your weekly course work to remain on schedule:



ASSIGNMENT DETAILS

Course assignments and evaluation criteria are detailed in this document and in the individual modules. Please review these requirements carefully. See the section Academic Resources / Assessment Guidelines for information about assessment of written and oral presentations.

Details for all assignments are identified in the schedule and are shown within each module. Please note that you should not submit any assignments to the Blackboard "Digital Drop Box." All assignments are submitted using the Blackboard "Assignments" or "SafeAssign" function. Some assignments may be posted to the Blackboard Discussion Forum for student comments.

Each student is expected to actively participate in online activities. Class participation is evaluated to a maximum of 15 points each week based on:

Reading the required text chapters and working through the online practice quizzes according to the class schedule; and actively participating in Blackboard discussion forums, responding to questions posted by the Discussion Leader for that week and/or the instructor, and interacting positively with other students.

SYLLABUS ADDENDA

Please see the LTU Online "Current Students" web site http://www.ltu.edu/ltuonline/ for comprehensive information about Lawrence Tech's academic services, library services, student services, and academic integrity standards. The content of this web site is explicitly included as syllabus requirements.

The LTU Online "Current Students" web site also includes grading rubrics used by your instructor to evaluate written assignments, discussion forum participation, and group assignments. Please note that the SafeAssign anti-plagiarism product will be used for written assignments submitted for this course. Please see the instructions included on the eHelp web site regarding the use of the SafeAssign product.





Leadership Transcripts

The leadership transcript enables students to track co-curricular activities that are undertaken above and beyond the requirements of the LTU curriculum. The leadership transcript serves students by enhancing the leadership portfolio; providing the opportunity for a transcript of distinction; enhancing their resumes; and assisting in articulating leadership experience. It can be accessed by logging on to Banner Web and clicking the Student and Financial Aid tab. Leadership Activities is located at the bottom of the list.