



LTU'S College of Management prepares students for the challenges and opportunities of the global economy through interdisciplinary educational programs that emphasize the multiple business, ethical, social, and technological dimensions of leadership and management.

COURSE TITLE	1
BLACKBOARD SITE	OPM 6333- Operations Management (Online) Fall 2012– http://my.ltu.edu and select CRN 1522
INSTRUCTOR	
	Dr. Serhat Eren goes by Dr Eren Adjunct Faculty
	Contact Information E-mail: seren@ltu.edu 248-446-5071 (ONLY IF AN EMERGENCY!) Office hours by appointment
SCHEDULE	September 5, 2012 – December 15, 2012
	Refer to http://www.ltu.edu/registrars_office/calendar_final_exam.index.asp for the last date to withdraw and other important registration related information.
LEVEL/ HOURS PREREQUISITE	Graduate or Undergraduate Degree / 3 credit hours Admission / prerequisite requirements
REQUIRED TEXT	
(See Blackboard for additional resources)	Operations and Supply Management 13th Edition ISBN 978-0-07-352522-8
	Richard B Chase, UNIV OF SOUTHERN CALIFORNIA F. Robert Jacobs, INDIANA UNIV-BLOOMINGTON Hardcover with DVD ©2011, Publisher: McGraw-Hill Irwin
	Available for online purchase through LTU Bookstore at: http://lawrence-tech1.bkstore.com/bkstore/TextbookSelection.do?st=489
ADDITIONAL RESOURCES	LTU Online student resources: http://www.ltu.edu/ltuonline/
TECHNICAL SUPPORT	Technical support for using Blackboard is provided by the Helpdesk. Visit www.ltu.edu/ehelp or 248.204.2330 or helpdesk@ltu.edu . Send the Help Desk a form detailing any issues by clicking here http://tinyurl.com/3yqrvne .

COURSE SCHEDULE FOR TRADITIONAL & COLLEGE OF MANAGEMENT SEMESTER COURSES

This fully online course begins with a partial week online course orientation period to familiarize yourself with the online learning environment and to meet online or via the phone with your instructor. Each subsequent week starts on a Monday and ends on a Sunday.





	N 1522 – OPERATIONS MA		
ASSIGNMENT	DUE DATE	WHERE TO FIND/ SUBMIT	POINTS (%)
MODULE 0:		9-Sep	
Syllabus	Sunday, September 09, 2012	Blackboard	0
Blackboard	Sunday, September 09, 2012	Blackboard	0
Textbook	Sunday, September 09, 2012	Textbook	0
Team Formation	Sunday, September 09, 2012	Blackboard	0
Biography	Sunday, September 09, 2012	Blackboard	0
Orientation Quiz	Sunday, September 09, 2012	Blackboard	3
MODULE 1:		o 16-Sep	
Read Chapters: 1 & 2	ALL WEEK	Textbook	
			2
Blackboard Participation (Discussion Questions)	September 16, 2012	Weekly Discussion Forum	2
Blackboard Participation (Lessons Learned)	September 16, 2012	Weekly Lessons Learned Forum	1
QUIZ 1 from chapter 1 & 2	September 16, 2012	Blackboard- Assignment Tab	3
MODULE 2:	17-Sep	23-Sep	
Read Chapter: 3 & 4	ALL WEEK	Textbook	
Blackboard Participation (Discussion Questions)	September 23, 2012	Weekly Discussion Forum	2
Blackboard Participation (Lessons Learned)	September 23, 2012	Weekly Lessons Learned Forum	1
QUIZ 2 from chapter 3 & 4	September 23, 2012	Blackboard- Assignment Tab	3
MODULE 3:		30-Sep	
 Read Chapters: 5 & 6 	ALL WEEK	Textbook	
Blackboard Participation (Discussion Questions)	September 30, 2012	Weekly Discussion Forum	2
Blackboard Participation (Lessons Learned)	September 30, 2012	Weekly Lessons Learned Forum	1
Homework Exercise 1 from chapters 1, 2, 3, 4, 5, & 6	September 30, 2012	Blackboard- Assignment Tab	5
QUIZ 3 from Chapter 5 & 6	September 30, 2012	Blackboard- Assignment Tab	3
MODULE 4:	1-00	t 7-Oct	
Read Chapter: 7	ALL WEEK	Textbook	
			_
Blackboard Participation (Discussion Questions)	October 7, 2012	Weekly Discussion Forum	2
Blackboard Participation (Lessons Learned)	October 7, 2012	Weekly Lessons Learned Forum	1
QUIZ 4 from chapter 7	October 7, 2012	Blackboard- Assignment Tab	3
MODULE 5:	8-Oct	t 14-Oct	
Read Chapter: 9	ALL WEEK	Textbook	
Blackboard Participation (Discussion Questions)	October 14, 2012	Weekly Discussion Forum	2
Blackboard Participation (Lessons Learned)	October 14, 2012	Weekly Lessons Learned Forum	1
QUIZ 5 from chapter 9	October 14, 2012	Blackboard- Assignment Tab	3
MODULE 6:	15-Oct	t 21-Oct	
Read Chapter: 10	ALL WEEK	Textbook	
Blackboard Participation (Discussion Questions)	October 21, 2012	Weekly Discussion Forum	2
Blackboard Participation (Lessons Learned)	October 21, 2012	Weekly Lessons Learned Forum	1
QUIZ 6 from chapter 10	October 21, 2012	Blackboard- Assignment Tab	3
MODULE 7:		t 28-Oct	
Read Chapters: 13	ALL WEEK	Textbook	
Mid-Semester Course Evaluation	ALL WEEK	Blackboard	3
Blackboard Participation (Discussion Questions)	October 28, 2012	Weekly Discussion Forum	2
Blackboard Participation (Lessons Learned)	October 28, 2012	Weekly Lessons Learned Forum	1
Homework Exercise 2 from chapters 7, 9, 10, & 13	October 28, 2012	Blackboard- Assignment Tab	5
QUIZ 7 from chapter 13	October 28, 2012	Blackboard- Assignment Tab	3
	•		3
MODULE 8:	29-Oc	t 4-Nov	
 Read Chapters: 14 & 15 	ALL WEEK	Textbook	
Blackboard Participation (Discussion Questions)	November 4, 2012	Weekly Discussion Forum	2
Di- II ID- fi i- fi - fi - fi - fi	N 1 0040	March Landers Landers L. Communication	1
OLUZ 9 from chapters 14 9 15	November 4, 2012	Rlackboard Assignment Tab	3
QUIZ 8 from chapters 14 & 15	November 4, 2012	Blackboard- Assignment Tab	3
MODULE 9:		/ 11-Nov	
 Read Chapters: 16 & 17 	ALL WEEK	Textbook	
Blackboard Participation (Discussion Questions)	November 11, 2012	Weekly Discussion Forum	2
Blackboard Participation (Lessons Learned)	November 11, 2012	Weekly Lessons Learned Forum	1
MODULE 10:		/ 18-Nov	
Read Chapter: 18	ALL WEEK	Textbook	
Blackboard Participation (Discussion Questions)	November 18, 2012	Weekly Discussion Forum	2
Blackboard Participation (Lessons Learned)	November 18, 2012	Weekly Lessons Learned Forum	1
Homework Exercise 3 from chapters 14, 15, 16, & 17	November 18, 2012	Blackboard- Assignment Tab	5
QUIZ 9 from chapters 16, 17, & 18	November 18, 2012	Blackboard- Assignment Tab	3
			J
MODULE 11:		/ 25-Nov	
NO	CLASS- THANKSGIVING BREAK		
MODULE 12:		/ 2-Dec	
 Read Chapters: 19 & 20 	ALL WEEK	Textbook	
QUIZ 10 from chapters 19 & 20	December 2, 2012	Blackboard- Assignment Tab	3
	,		
MODULE 13:		9-Dec	
Preparing Final Project Paper	ALL WEEK	Textbook	
MODULE 14:	10-Dec	: 15-Dec	
WODGEL 14.			
	ALI WEEK	Blackboard	3
End of Course Evaluation	ALL WEEK	Blackboard Assignment Tab	3
End of Course Evaluation FINAL PROJECT	ALL WEEK Saturday, December 15, 2012	Blackboard Blackboard- Assignment Tab	3 16





STUDENT EVALUATION

The course has 28 assignments (individual and team) totaling 100 points. Letter grades are awarded based on the total number of points achieved.

ASSIGNMENTS	Due	# of Assignments	Points (%) for Each Assignment	Total Points (%)
Individual (57%)				
Orientation Quiz	Module 0	1	3	3
Participation	Modules 1-10	10	3	30
Quiz	Modules 1-8, 10, & 12	10	3	30
Mid-Semester Course Evaluation	Module 7 or 8	1	3	3
End of Course Evaluation	Modules 13-14	1	3	3
Learning Team (43%)				
Learning Team Homework Exercises	Modules 3, 7, & 10	3	5	15
Learning Team Final Project Report	Module 14	1	16	16
			Total=	100

Points (%)	Final Grade
100-96	Α
95-90	A-
89-87	B+
86-83	В
82-80	B-
79-77	C+
76-73	С
72-70	C-
69 or <	F

Note: Grades lower than "B" fall below the LTU graduate standard

Welcome!

I would like to welcome you to Operations Management (OPM 6033/ CRN 1522) course. I am your instructor, Serhat Eren, go by Dr Eren. During this course we will explore various elements of Operations Management. We will study topics that will prepare each of you to become proficient in the course objectives. The approach will be to concentrate on those areas needed to meet the objectives.

Our activities will include operations strategy and managing change especially introduction to the field, operations and supply strategy, project management, product and service design, strategic capacity management, process analysis, manufacturing processes, service processes, six sigma quality, supply chain strategy, logistics and facility location, lean manufacturing, operations consulting and reengineering, enterprise resource planning, demand management and forecasting, aggregate sales and operations planning, inventory control, material requirements planning, scheduling, simulation, and constraint management.

Our method of study will be through reading the text, discussion, solving problems, analysis and peer review, applying concepts to a team homework assignment, and as well as team project, quizzes, and performing a weekly review. These activities will be the means to explore, review, analyze, apply, and summarize concepts and tools of Operations Management.

I wish everyone a best of luck!

Dr Eren

Created: August 25, 2012 Page 3 of 17





COURSE DESCRIPTION

This course introduces manufacturing and service organizations' productive systems, operations and their management. Topics include operations strategy and managing change, process selection and design, supply chain design, and planning and controlling the supply chain design.

COURSE OBJECTIVES

We are living in a new era of very tough global competition. To survive, maintain leadership and expand market share we need to effectively and efficiently manage our productive resources, be competitive, and bring to market fast and constantly provide high quality goods and services that would delight our customers. OPERATIONS and SUPPLY MANAGEMENT is the science, art, and techniques of the managing of productive resources. As such, operations management is responsible for the management of productive systems: systems that either create goods or provide services or both. Operations management entails the design and control of systems and processes responsible for the productive use of raw materials, human resources, equipment, and facilities in the transformation and development of a product or service. The fundamental concepts and problems of operations management as applied to both the manufacturing and service organizations will be covered in this course to help students to:

- 1. Understand the concepts and problems of production and operations management.
- 2. Realize the extent, benefits, and limitations of the applications of the related tools, techniques, and philosophies of modern management.
- 3. Appreciate mathematical/ statistical thinking, systems approach, and quantitative models as important and necessary methods and tools of the total system optimization, data analysis, and scientific decision making in business and industry.

TOPICS AND OBJECTIVES

SECTION ONE- STRATEGY 7 SUSTAINABILITY

- 1. Operations and Supply Chain Management
- 2. Strategy and Sustainability
- 3. Product and Service Design

SECTION TWO- MANUFACTURING, SERVICE, & HEALTH CARE PROCESSES

- 4. Strategic Capacity Management
- 5. Process Analysis
- 6. Production Processes
- 9. Six Sigma Quality
- 10. Projects

SECTION THREE- SUPPLY CHAIN PROCESSES

- 13. Lean and Sustainable Supply Chain
- 14. Enterprise Resource Planning Systems

SECTION FOUR- SUPPLY AND DEMAND PLANNING

15. Demand Management and Forecasting

SECTION FIVE- SCHEDULING

- 19. Scheduling
- 20. Constraint Management

Created: August 25, 2012 Page 4 of 17



POLICIES AND PROCEDURES

Attendance

You are required to attend class every week. You may be absent from the class due to exceptionally rare situations such death in the family, sickness, etc. In this case, you need to contact your instructor in advance to make arrangements about how and when to turn the assignments in.

Online Discussions

There will be weekly discussion forums in Blackboard. You must answer the discussion questions posted in Blackboard and make comments to your fellow classmates' responses. Below is the guideline to secure perfect participation grade:

- Respond to all posted questions for the specified week with a minimum of one paragraph by Wednesday midnight (EST).
- 2. Respond to a minimum of two students' postings for each discussion question by Sunday midnight (EST).
- 3. A response should state agreement/disagreement with the statement, supporting information, etc. Basically a responding statement should be more than 'I agree."
- 4. Participation is from Monday through Sunday (Midnight) for each scheduled week of Online Discussion.
- 5. There will be **no make up** for participation!

Online Discussion Grading Criteria

Online Discussion will be graded out of 2 sections that are *Weekly Lessons Learned* and *Weekly Discussions*. It will be graded out of 20 points, in which 5 points will be earned from weekly lessons learned and 15 points will be earned from overall discussions. See the grading criteria for details.

a) Weekly Lessons Learned (Weekly Summary):

After you completed all assignments, then develop a 'one-two-paragraph' comment on your course activities during the week. The paragraph may include topics you have found to be key points, areas you have found particularly useful, or any other information you feel will be beneficial to others in the class. Submit your lessons learned paragraph to the lessons learned discussion forum. Weekly Lessons learned are 5 points or 1% worth.

b) Overall Discussions:

Weekly overall discussions are 15 points or 2% worth. Below is the detail.

Possible Points for Participation:

- i. Good (5 points): Participated in all discussions with at least one response to each question by Wednesday midnight and two other students' postings for each discussion question by Sunday midnight.
- ii. Fair (3 points): Participated in all discussions with at least one response to each question and two other students' postings for each discussion question but <u>participation was held to last possible timeframe (Saturday and Sunday)</u>.
- iii. Poor (1 point): Participation did not meet the minimum guidelines in number of responses and timeframe.

Possible Points for Knowledge:

- i. Good (5 points): All postings demonstrate knowledge of the subject and provide examples.
- ii. Fair (3 points): Majority of postings includes knowledge of subject.
- iii. Poor (1 point): Postings lack demonstration of knowledge.

Created: August 25, 2012 Page 5 of 17





Possible Points for Quality:

- i. *Good (5 points):* Statements demonstrate knowledge using text information, provides examples from industry and work experience.
- ii. Fair (3 points): Statements demonstrate minimal knowledge.
- iii. Poor (1 point): Statements lack clarity and demonstration of knowledge.

Late assignments

I will <u>NOT</u> accept late weekly discussions and weekly lessons learned, however I will accept late assignments (homework exercises and final project report) if they are not more than 3 days late. I will still reduce your grade 10% per day for the first three days, a total of 30%. I will not accept the assignments after 3 days of its due date. Assignments due dates will be posted along with your assignments and they are due at midnight (Eastern Standard Time).

Extra Credit Work

There will be **NO** extra credit work assigned in this class.

Criteria for Writing Paper

In case of writing a research paper (final project), APA serves as the primary reference material. Any paper that does not reflect the quality of APA formatting will not get graded and will return to you for second draft. This will result in as if you turned it in 3 days late and late penalty policy will apply. All graded papers need to be written and cited in APA format as summarized in The Little, Brown Compact Handbook.

Learning Team

Each team will consist of 3-5 people depending on the class size. I <u>WILL</u> form the teams during Module 0 and post the teams under Module 0 Discussion Forum. Once the teams are formed, a team log will be created by one of the team members. Team log will include the contact information of each member such as phone #, e-mail, and home address. Team log then will be posted under each team's forum, which will be dedicated to each team and others will not have access to it.

Teams will be allowed to meet in-person or via teleconference, real-time electronic conferencing, or asynchronous conferencing in Blackboard.

The Learning Team Peer Evaluation form is provided in Blackboard under **Module 14 documents.** This will be submitted to me via the link created in Blackboard at the end of the course. I will utilize this form to assess the relative contribution of team members to the both the processes and products of teams, and to ensure that collaboration skills of individual students are reflected in student evaluations. A multiplier will be determined from these evaluations. For example, each person will be evaluated out of 55 points and there are 4 people in a team. The total potential grade is 4 * 55 = 220 points. If one team member receives 50 out of 55 points from each team member including her/himself, a total of 200 points is earned. Now, percent grade or the multiplier is 200/220= 0.9091 or 90.91%. If the team received 95 total points out of all team assignments, then 95 will be multiplied by 90.91%. The final team assignment grade becomes 86.36. There was a reduction of 10% in the total grade. In order to eliminate the grade reduction, I suggest that you work with your teammates in a professional manner and pull the expected weight for each assignment.

Feedback

Your grades for each weekly assignment will be available in Blackboard along with my comments if necessary. You will also be able to see your cumulative grade in Blackboard as of that point to better manage your grading. Your participation, homework exercise, and case study grades will be posted within 2 days or less after their due dates that is Monday or Tuesday.

As for the participation feedback, you will be receiving the following feedback from me every week if you don't get 100%. There will be a summary and also detailed grading feedback for every module. These feedbacks will be sent to you personally via e-mail so it is imperative that you check your e-mail everyday

Created: August 25, 2012 Page 6 of 17





for better communication with me. If you like to dispute on a participation grade, you need to do it within 3 days after you receive your feedback. Other disputes will not be considered, just because we need to focus on the next module's work.

STUDENT NAME:						
COURSE # & NAME:						
WEEKLY	LESSONS LEARNED &	DISCUSSI	ON GRADING	SUMMA	RY	<u> </u>
Due Date	Participation Grade	Points Possible	Points Possible in %	Your Score	Yo	our Score in %
		_				
Module 1	Weekly Lessons Learned	5	1	0	-	0.00
	Weekly Discussions	15	2	0		0.00
Module 2	Weekly Lessons Learned	5	1	0	,	0.00
	Weekly Discussions	15	2	0		0.00
Module 3	Weekly Lessons Learned	5	1	0		0.00
	Weekly Discussions	15	2	0		0.00
Module 4	Weekly Lessons Learned	5	1	0		0.00
	Weekly Discussions	15	2	0		0.00
Module 5	Weekly Lessons Learned	5	1	0		0.00
	Weekly Discussions	15	2	0		0.00
Module 6	Weekly Lessons Learned	5	1	0		0.00
	Weekly Discussions	15	2	0		0.00
Module 7	Weekly Lessons Learned	5	1	0		0.00
	Weekly Discussions	15	2	0		0.00
Module 8	Weekly Lessons Learned	5	1	0		0.00
	Weekly Discussions	15	2	0		0.00
Module 9	Weekly Lessons Learned	5	1	0		0.00
	Weekly Discussions	15	2	0		0.00
Module 10	Weekly Lessons Learned	5	1	0		0.00
	Weekly Discussions	15	2	0		0.00
Module 11	Weekly Lessons Learned		NO DISCUSSION	IS ASSIGN	ED	
	Weekly Discussions					
Module 12	Weekly Lessons Learned		NO DISCUSSION	IS ASSIGN	ED	
	Weekly Discussions					
Module 13	Weekly Lessons Learned		NO DISCUSSION	IS ASSIGN	ED	
	Weekly Discussions					
Module 14	Weekly Lessons Learned		NO DISCUSSION	IS ASSIGN	ED	
	Weekly Discussions					

200

30

0

0

TOTAL:





STUDENT NAME:					
COURSE # & NAME:					
COURSE # & NAME.					
			Module 1		
				Points	Your
Due Date			Weekly Lessons Learned & Discussion Grades	Possible	Score
Module 1					
	1	Wookly	Lessons Learned	5	
			Discussions	15	
			Participation:		
			Good (5 points)		
			Participated in all discussions with at least one response to each question by Wednesday midnight and two other		
			students' postings per each duscussion question by Sunday midnight.		
			Fair (3 points)		
			Participated in all discussions with at least one response to each question and two other students' postings but participation was held to last possible timeframe		
			(Saturday and Sunday). Poor (1 point)		
			Participation did not meet the minimum guidelines in number of responses and timeframe.		
		D.	Knowledge: Good (5 points)		
			All postings demonstrate knowledge of the subject and provide examples.		
			Fair (3 points)		
			Majority of postings include knowledge of subject.		
			Poor (1 point)		
			Postings lack demonstration of knowledge.		
		C.	Quality:		
			Good (5 points) Statements demonstrate knowledge using text		
			information, provides examples from industry and work experience.		
			Fair (3 points)		
			Statements demonstrate minimal knowledge.		
			Poor (1 point)		
			Statements lack clarity and demonstration of knowledge.		
			COMMENTS		





ACADEMIC HONESTY

Students, faculty, and staff are expected to follow established standards of academic integrity and honesty. Academic misconduct entails dishonesty or deception in fulfilling academic requirements and includes but is not limited to cheating, plagiarism, or the furnishing of false information to the University or a University affiliates in matters related to academics. An affiliate of the University is any person, organization, or company who works in conjunction with Lawrence Technological University for the purposes of assisting students in fulfilling their academic requirements. It is therefore this institution's stated policy that no form of dishonesty among its faculty or students will be tolerated. Although all members of the University community have an obligation to report occurrences of dishonesty, each individual is principally responsible for his or her own conduct. Violation of any of the following standards subjects any student to disciplinary action:

1. Plagiarism

The term "PLAGIARISM" includes but is not limited to (a) the use, by paraphrase or direct quotation, of the published or unpublished work or creative and/or intellectual property in print, product, or digital media of another person without full and clear acknowledgment; (b) the unacknowledged use of materials prepared by another person or agency engaged in the selling of term papers, reports, or other academic materials; or (c) the appropriating, buying, receiving as a gift, or obtaining by any other means another person's work and the unacknowledged submission or incorporation of it in one's own work. Plagiarism is unethical, since it deprives the true author of his/her rightful credit and then gives that credit to someone to whom it is not due.

Examples include:

- Quoting, paraphrasing, or summarizing written material, even a few phrases, without acknowledgment.
- Failing to acknowledge the source of either a major idea or an ordering principle central to one's own paper.
- Relying on another person's data, evidence, or critical method without credit or permission.
- Submitting another person's work as one's own.
- Using unacknowledged research sources gathered by someone else.
- Copying portions or outcomes of two- or three-dimensional creative property of previously published work.
- Copying items from Internet websites without acknowledgment of the source.

2. Bribery

The term "BRIBERY" includes the offering, giving, receiving, or soliciting of any consideration in order to obtain a grade or other treatment not otherwise earned by the student through his/her own academic performance.

3. Cheating

The term "CHEATING" includes but is not limited to (a) use of or giving to others any unauthorized assistance in taking quizzes or examinations; (b) dependence upon aids beyond those authorized by the instructor in writing papers, preparing reports, solving problems, or carrying out other assignments; (c) the acquisition, without permission, of tests or other academic material belonging to a member of the University faculty or staff; or (d) the unauthorized use of any electronic or mechanical device during any program, course, quiz, or examination or in connection with laboratory reports or other materials related to academic performance.

4. Misrepresentation

The term "MISREPRESENTATION" includes any act or omission undertaken with intent to deceive an instructor for academic advantage. Examples include:

Using a computer program generated by another and handing it in as one's own work unless
expressly allowed by the instructor, lying to an instructor to increase one's grade and lying or
misrepresenting facts when confronted with an allegation of academic dishonesty.

Created: August 25, 2012 Page 9 of 17





5. Conspiracy

The term "CONSPIRACY" means planning or acting with one or more persons to commit any form of academic dishonesty in order to gain academic advantage for oneself or another.

6. Fabrication

The term "FABRICATION" means the use of invented information or the falsification of research or other findings with the intent to deceive and thereby gain academic or professional advantage.

7. Multiple Submissions

The term "MULTIPLE SUBMISSIONS" means submitting substantial portions of the same work for credit more than once, unless there is prior explicit consent by the instructor(s) to whom the material is being or has been submitted.

8. Unauthorized Collaboration

The term "UNAUTHORIZED COLLABORATION" means collaborating on projects, papers, computer programs, lab reports, or other academic assignments where the instructor has prohibited such collaboration.

9. Sabotage

The term "SABOTAGE" means deliberately impairing, destroying, damaging, or stealing another's work or working material. Examples include:

- Destroying, stealing, or damaging another's lab experiment, computer program, term paper, exam, or project.
- Removing uncharged library materials with the effect that others cannot use them.
- Defacing or damaging library materials with the effect that others cannot use them.
- Hoarding or displacing materials within the library with the effect that others have undue difficulty using them.
- Interfering with the operation of a computer system so as to have an adverse effect on the academic performance of others.

Note: For more information check http://www.ltu.edu/currentstudents.

Privacy and Confidentiality

One of the highlights of LTU academic experience is that students can draw on the wealth of examples from their organizations in class discussions and in their written work. However, it is imperative that students not share information that is confidential, privileged, or proprietary in nature. Students must be mindful of any contracts they have agreed to with their companies.

PRACTICAL GUIDELINES FOR CLASS LOAD EXPECTATIONS

A three-credit graduate course generally requires <u>at least</u> nine hours per week of time commitment. Here are some practical guidelines to help schedule your time commitments for this online course:

- 1. A 14-week semester would require at least 126 hours of time commitment to successfully complete all readings, activities, assignments, and texts as described in this syllabus.
- 2. You should reserve at least 6 hours per week to read the required textbook chapters and resources, participate in online discussions, review presentation materials, and work through online quizzes. This effort will total at least 84 hours over the course of the semester.
- 3. You should organize your remaining time to roughly correspond with the point value of each major assignment. This means that you should plan to spend at least:
 - 8-9 hours preparing your case study review;
 - 24-40 hours working with your group on the three parts of your semester-long project; and
 - 8-9 hours working on the various components of your reflective consolidation (final exam).

Created: August 25, 2012 Page 10 of 17





Of course, these guidelines may not reflect the actual amount of outside time that you – as a unique individual with your own learning style – will need to complete the course requirements. The number of hours each week will vary based on assignment due dates, so please plan ahead to insure that you schedule your academic, work, and personal time effectively.

Online Learning Schedule							
Mon	Tue	Wed	Thu	Fri	Sat	Sun	
Read Textl							
Answer all	Answer all Discussion Questions in Participate in Weekly Discussion Forums					n Forums	
Weekly Discussion Forums			by interact	ing with yo	ur classmat	tes	
	Team Project Work- Coordinate with teammates						
	Quiz						
	Instructor Communication- As Needed						

FINAL PROJECT

There will be three subjects available for the final project. The subjects are:

- 1. Six Sigma (DMAIC)
- 2. Lean Manufacturing
- 3. Design for Six Sigma (DFSS)

Guideline for Final Project

The following must be included in the final project:

- 1. Introduction about the subject such as history, what industry it is being used, and some success stories from reliable sources.
- 2. Detailed information about each subject such as phases and their definitions. For example, DMAIC has 5 phases such as Define, Measure, Analyze, Improve, and Control). Each phase should be explained in detail along with the tools used in each phase. Examples are always great ways to secure better points.
- 3. Find 3 articles or case studies from reliable sources where this subject is IMPLEMENTED. Provide a summary of each article or the case studies. Make sure to include what savings were by comparing before and after states. Attach your articles along with the final project for submission.
- 4. Provide your thoughts, as a team, of this subject in the conclusion section of this project. If you had a chance, would you be willing to implement it in your operations? Why or why not? Include your reasoning to prove your thoughts.
- 5. Make sure to include references with your paper.
- 6. Project will be submitted as Microsoft Word Document

COURSE ASSIGNMENTS

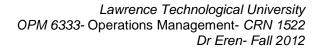
All course assignments (orientation quiz, end of course evaluation, quiz, homework, and final project) are to be submitted to Blackboard via link created under Assignments tab for each module.

COURSE ASSIGNMENTS

Module 0

- 1- Get familiar with Blackboard
- 2- Make sure you have the correct textbook, international version is **NOT** accepted
- 3- Post your biography in the Cyber Café forum in Blackboard
- 4- Read the course syllabus very carefully then take the Orientation Quiz. You must have 100% in order to move to Module 1. Orientation Quiz can be taken multiple times, so just retake it when you do not score 100%.

Created: August 25, 2012 Page 11 of 17







5- Interact with your teammates after your instructor forms the teams. Each team will have at least 4 but not more than 5 people. Then one of the team members will have to create the team log including the names of each team member along with e-mail and phone numbers and post the team log in the team's forum which will be provided by your instructor.

Module 1

- 1- Read Chapters 1 and 2
- 2- Participate in discussions and post weekly lessons learned in Blackboard

Module 2

- 1- Read Chapters 3 & 4
- 2- Complete Quiz 1 from chapters 1 & 2 in Blackboard under Assignments Tab/ Module 2
- 3- Participate in discussions and post weekly lessons learned in Blackboard

Module 3

- 1- Read Chapters 5 & 6
- 2- Complete Quiz 2 from chapters 3 & 4 in Blackboard under Assignments Tab/ Module 3
- 3- Participate in discussions and post weekly lessons learned in Blackboard
- 4- Complete Homework Exercise 1 from chapters 1, 2, 3, 4, 5, & 6 and submit it through the link in Blackboard under Assignments Tab/ Module 3. Homework questions assigned are:

Chapter #1: Review Question 2 on Page 17
Chapter #2: Problem 3 on Page 35
Chapter #3: Review Questions 4 & 5 on Page 62
Chapter #4: Problems 2 & 4 on Page 86
Chapter #5: Problems 4 & 6 on Page 132
Chapter #6: Review Questions 3 & 4 on Page 174

Note: Do not mix the review questions with problems!

Module 4

- 1- Read Chapter 7
- 2- Participate in discussions and post weekly lessons learned in Blackboard
- 3- Complete Quiz 3 from chapters 5 and 6 in Blackboard under Assignments Tab/ Module 4

Module 5

- 1- Read Chapter 9
- 2- Participate in discussions and post weekly lessons learned in Blackboard
- 3- Complete Quiz 4 from chapter 7 in Blackboard under Assignments Tab/ Module 5

Module 6

- 1- Read Chapter 10
- 2- Participate in discussions and post weekly lessons learned in Blackboard
- 3- Complete Quiz 5 from chapter 9 in Blackboard under Assignments Tab/ Module 6

Module 7

- 1- Read Chapter 13
- 2- Complete Quiz 6 from chapter 10 in Blackboard under Assignments Tab/ Module 7
- 3- Participate in discussions and post weekly lessons learned in Blackboard
- 4- Complete Homework Exercise 2 from chapters 7, 9, 10, & 13 and submit it through the link in Blackboard under Assignments Tab/ Module 7. Homework questions assigned are:

Chapter #7:Review Questions 4 & 6 on Page 234
Chapter #9: Problems 1 & 2 on Page 301
Chapter #10: Problems14 & 15 on Pages 368 & 369

Created: August 25, 2012 Page 12 of 17



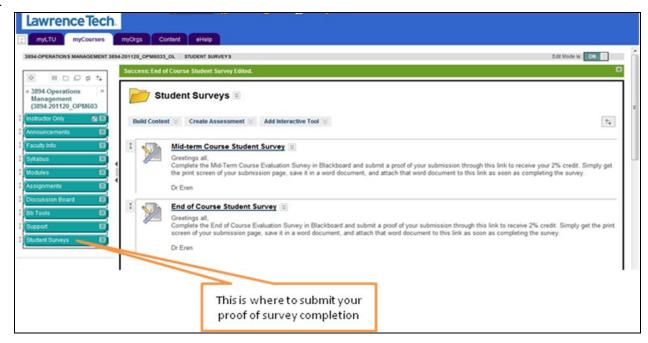


Chapter #13: Review Questions 3 & 6 on Page 440

Note: Do not mix the review questions with problems!

5- Complete the Mid-Term Course Evaluation Survey in Blackboard. You MUST submit a proof of your submission through the link provided under Student Surveys Tab to receive your 3% credit. Simply get the print screen of your submission page, save it in a word document, and attach that word document to the link as soon as completing the survey. See below where the student survey tab is located:

6-



Module 8

- 1- Read Chapters 14 & 15
- 2- Participate in discussions and post weekly lessons learned in Blackboard
- 3- Complete Quiz 7 from chapter 13 in Blackboard under Assignments Tab/ Module 8

Module 9

- 1- Read Chapters 16 & 17
- 2- Participate in discussions and post weekly lessons learned in Blackboard
- 3- Complete Quiz 8 from chapters 14 & 15 in Blackboard under Assignments Tab/ Module 9

Module 10

- 1- Read Chapter 18
- 2- Participate in discussions and post weekly lessons learned in Blackboard
- 3- Complete Homework Exercise 3 from chapters 14, 15, 16, & 17 and submit it through the link in Blackboard under Assignments Tab/ Module 10. Homework questions assigned are:

Chapter #14: Review Questions 1 & 2 on Page 481
Chapter #15: Problems 17 & 18 on Page 522
Chapter #16: Review Questions 4 & 5 on Page 549
Chapter #17: Problems 28 & 30 on Page 591

Note: Do not mix the review questions with problems!

Created: August 25, 2012 Page 13 of 17





Module 11

THERE WILL BE NO CLASS- THANKSGIVING BREAK

Module 12

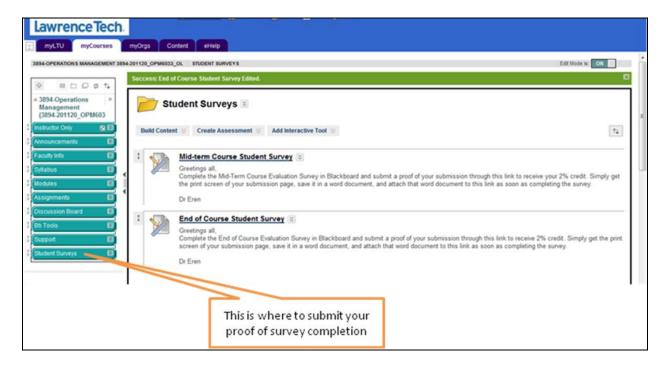
- 1- Read Chapters 19 & 20
- 2- Participate in discussions and post weekly lessons learned in Blackboard
- 3- Complete Quiz 9 from chapters 16, 17, & 18 in Blackboard under Assignments Tab/ Module 12

Module 13

1- Complete Quiz 10 from chapters 19 and 20 in Blackboard under Assignments Tab/ Module 13

Module 14

- 1- Submit the Final Project Report through the link in Blackboard under Assignments Tab/ Module 14
- 2- Complete the End-of-Term Course Evaluation Survey in Blackboard. You MUST submit a proof of your submission through the link provided under Student Surveys Tab to receive your 3% credit. Simply get the print screen of your submission page, save it in a word document, and attach that word document to the link as soon as completing the survey. See below where the student survey tab is located:







SUMMARY OF COURSE ASSIGNMENTS & AGENDA

Activity						
Module	Topic Outline	"Theory"	"Practice"	Assessment		
0 (course orientation)	 Blackboard Orientation Quiz Syllabus Textbook Biography Teaming 	 Get familiar with Blackboard. Read Syllabus Check textbook's ISBN#. Post Bio in Blackboard 	1.Group discussion	1. Orientation Quiz		
1	Discussion board readings & participation Weekly Lessons Learned Textbook PowerPoint presentation	 Interact with others Post Lessons Learned Read textbook Play PowerPoint presentation Watch video 	Respond to discussion board Ask questions Share your thoughts	Discussion board grader Quiz		
2	 Discussion board readings & participation Weekly Lessons Learned Textbook PowerPoint presentation 	 Interact with others Post Lessons Learned Read textbook Play PowerPoint presentation Watch video 	 Respond to discussion board Ask questions Share your thoughts Analyze Synthesize 	Discussion board grader Quiz		
3	 Discussion board readings & participation Weekly Lessons Learned Textbook PowerPoint presentation Hw Exercise 	Interact with others Post Lessons Learned Read textbook Play PowerPoint presentation Watch video Solve Hw Exercises	 Respond to discussion board Ask questions Share your thoughts Analyze Synthesize Solve 	Discussion board grader Papers for Hw Exercises Quiz		
4	Discussion board readings & participation Weekly Lessons Learned Textbook PowerPoint presentation	 Interact with others Post Lessons Learned Read textbook Play PowerPoint presentation Watch video 	 Respond to discussion board Ask questions Share your thoughts Analyze Synthesize 	Discussion board grader Quiz		
5	 Discussion board readings & participation Weekly Lessons Learned Textbook 	 Interact with others Post Lessons Learned Read textbook Play PowerPoint presentation 	Respond to discussion board Ask questions Share your thoughts	Discussion board grader Quiz		





		Acti	ivity	
Module	Topic Outline	"Theory"	"Practice"	Assessment
	PowerPoint presentation	5. Watch video		
6	 Discussion board readings & participation Weekly Lessons Learned Textbook PowerPoint presentation Hw Exercise 	 Interact with others Post Lessons Learned Read textbook Play PowerPoint presentation Watch video Solve Exercises 	 Respond to discussion board Ask questions Share your thoughts Analyze Solve 	Discussion board grader Papers for Hw Exercises Quiz
7	 Discussion board readings & participation Weekly Lessons Learned Textbook PowerPoint presentation 	 Interact with others Post Lessons Learned Read textbook Play PowerPoint presentation Watch video 	Respond to discussion board Ask questions Share your thoughts	Discussion board grader Quiz
8	Textbook PowerPoint presentation	Read textbook Play PowerPoint presentation Watch video	 Ask questions Share your thoughts Analyze Synthesize 	
9	Textbook PowerPoint presentation	Read textbook Play PowerPoint presentation Watch video	Ask questions Share your thoughts	
10	1. Final Project	Web site research Read library material	 Analyze Synthesize Term paper 	Projects Final report Quiz

SYLLABUS ADDENDA

Please see the LTU Online "Current Students" web site http://www.ltu.edu/ltuonline/currentonline.asp for comprehensive information about Lawrence Tech's academic services, library services, student services, and academic integrity standards. The contents of this web site are explicitly included as syllabus requirements.

The LTU Online "Current Students" web site also includes grading rubrics used by your instructor to evaluate written assignments, discussion forum participation, and group assignments. Please note that the SafeAssign anti-plagiarism product will be used for written assignments submitted for this course. Please see the instructions included on the LTU Online web site regarding the use of the SafeAssign product.

Leadership Transcripts

Created: August 25, 2012 Page 16 of 17





The leadership transcript enables students to track co-curricular activities that are undertaken above-and beyond the requirements of the LTU curriculum. The leadership transcript serves students by enhancing the leadership portfolio; providing the opportunity for a transcript of distinction; enhancing their resumes; and assisting in articulating leadership experience. It can be accessed by logging on to Banner Web and clicking the Student and Financial Aid tab. Leadership Activities is located at the bottom of the list. More information is available at http://www.ltu.edu/leadership.

Created: August 25, 2012 Page 17 of 17